


Welcome







Reception Team



Mrs Barkworth Class Teacher







Mrs Shelley Teaching Assistant



Mrs Burton Teaching Assistant



00

Miss Barton Teacher



School Staff



Miss Gray Head Teacher



Mrs Pycock Deputy Headteacher



Mrs Cross Family Liaison Leader



Miss O'Dwyer SENCO Assistant Headteacher



Mr WhiteheadMrs DAssistant HeadteacherAssistant



00

Mrs Dowding Assistant Headteacher



Miss Stretton Teacher



Mr Whiting

Teacher

Mr Goult Site Manager







Mrs Goodger Admin Administrator



Miss Thorley Admin Administrator





Be A Star!



First Day of School Term Dates

<u>Term 1:</u>

Thursday, 4 September to Thursday 23rd October Training Days 2nd and 3rd September, 24th October

<u>Term 2:</u>

Monday 3 November to Friday 19th December

<u>Term 3:</u>

Tuesday 6th January to Friday 13th February Training Day 5th January

<u>Term 4:</u>

Monday 23rd February to Thursday 2nd April

<u>Term 5:</u>

Tuesday, 21 April to Friday 22nd May Training Day 20th April

First Day Essentials

- Named Water Bottle
- Named Bookbag
- Named Waterproof coat
- NO backpacks
- Packed lunch
- Named wellies in a named drawstring bag

You may bring in their PE kit ready for PE to start if you wish.

<u>Term 6:</u>

Monday 1st June to Wednesday 22nd July 2025 Strength Teamwork Ambition Respect





Uniform For School

- Black or dark grey skirt/pinafore
- Black or dark grey trousers, long or short
- A Long Sutton school sweat shirt, navy jumper or navy cardigan
- White shirts, polo shirts or blouses
- Navy gingham dresses for the summer
- Sensible black school shoes or boots (no heels)
- Shoulder length to long hair should be tied up using a bobble and plain black or navy hair clips (no colourful hair bands, scrunchies or other hair accessories)
- Haircuts should be appropriate for school (no dyed hair and no shaved designs)
- One simple, flat pair of studs can be worn
- A watch can be worn
- The only necklace that can be worn is in line with religious observance
- Nails should be short with no nail varnish
- No make up to be worn






- Plain navy or black: shorts, skorts, tracksuit bottoms or leggings with no logos
- Plain navy or black jumper with no logos or Long Sutton school sweatshirt
- Plain white round neck shirt with no logos
- Black or white trainers

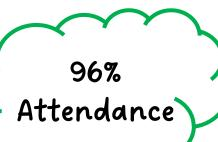




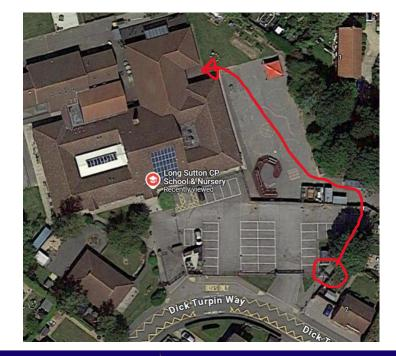


Morning Drop Off





- Come through the EYFS and KS1 gate
- Meet at the Reception area fire exit double door
- Children say goodbye
- School adults will help children find their peg.
- Gates open at 8:40am
- School starts at 8:50am








End of Day Collection



- Come through the EYFS and KS1 gate
- Enter through the side gate out the outdoor area
- Line up outside correct classroom fire exit.
- Children will be dismissed one at a time to parents.
- Gates open at 3:15pm
- Home time is 3:20pm









Our learning across the year

Autumn Term 1	Autumn Term 2	Spring Term 1	Spring Term 2	Summer Term 1	Summer Term 2
This is Me!	Tell Me a Story	Near and Far	Real Life Superheroes	Down on the Farm	Outdoor Explorers!
Settling into school, getting to know each other, our families	Traditional Tales and Bonfire Night	Winter and Cold Places Around the World Lunar New Year	Jobs of People in our Community	Farm Animals, London and Spring	Minibeasts, Pirates
	Bonfire & Fire Engine	Junk Modelling Parent Event	Fire Station Visit	School Trip	Reception Graduation Event







TAPESTRY

Informing you about their learning





ΙF



00

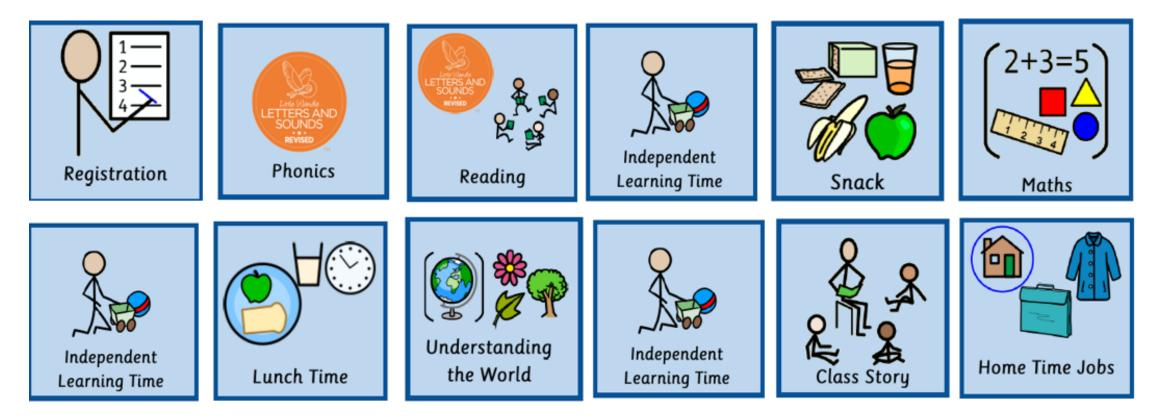
Maths and Phonics

	Autumn 1	Autumn 2	Spring 1	Spring 2	Summer 1	Summer 2
Little Wandle ETTERS AND SOUNDS REVISED	Phase 2 (satpln mdgock ckeurhbf l)	Phase 2 (ff II ss j v w x y z zz qu ch sh th ng nk)	Phase 3 (ai ee igh oa oo ar or ur ow oi ear air er)	Phase 3 Longer Words (-ing, -es, -s)	Phase 4 (short vowel, CVCC, CCCVC)	Phase 4 Longer Words
White R@se Maths	Measure and Patterns, It's Me 123, Circles and Triangles	1,2,3,4,5 Shapes with 4 sides	Alive in 5 Mass and Capacity Growing 6,7,8	Length, height and time Building 9 and 10 3D Shapes	To 20 and Beyond How many now? Sharing and Grouping	Manipulate, compose and decompose, Visualise, build and map





A Day in Reception









Outdoor Learning



















What will we eat?











Be A Star! Strength Teamwork Ambition Respect







Supporting your child to be ready for school

Growing independence

Taking care of themselves

- Putting on/taking off their coat and shoes
- Using the toilet and washing their hands
- Getting dressed with little help, e.g. after using the toilet or doing PE
- Using cutlery (e.g. fork and spoon, chopsticks) and drinking from an open cup
- Spending time away from you, learning they can be looked after by caring adults

Play, creativity and curiosity

- Taking part in imaginative play (e.g. role play)
- Orawing, painting, colouring and sticking
- Sharing story books, looking at pictures and talking about the characters
- Exploring the world around them (e.g. looking closely at the natural world, playing safely with objects at home)

Building relationships and communicating



Being with others

- Practising sharing and taking turns with toys
- Talking to them about **how** they are feeling and **why**
- Looking at story books together and speaking about what characters are feeling is a good way to do this
- Beginning to recognise what others are feeling, e.g. understanding if a friend is sad
- Encouraging them to set boundaries for themselves and others (e.g. knowing how to say 'no')

Communication and language

- Singing along with songs and nursery rhymes
- ☑ Talking happily to others about activities, experiences and the world around them
- Showing they need help by speaking clearly (in basic English or sign language)
- Recognising the pattern of their name (so they can find it on their coat peg or jacket)

Listening and engaging

- Paying attention for short periods of time
- Listening to and following simple instructions
- Carrying on with a task even when it's difficult and bouncing back if things go wrong







Supporting your child to be ready for school

Physical development

Getting moving for at least three hours a day

- Walking up and down steps (one foot at a time, using the wall for support)
- Climbing, running, jumping and playing
- Catching a large ball (most of the time)
- Doing simple puzzles and craft activities, strengthening their grip with cutting and sticking





Healthy routines

 Going to bed around the same time each night, waking up in time to get ready for school



- Limiting screen time to the recommended daily amounts (see advice)
- Eating a healthy diet and trying new foods
- Brushing their teeth with fluoride toothpaste twice a day (you'll need to supervise this until they are at least 7)







We will visit your child at Nursery before 25th June.



Transition to School

Wednesday 25th June 3:30pm until 4:30pm

> (Parents and Children)

Tuesday 1st July 1:15pm until 2:45pm (Children only)

What they need to bring for the July Sessions: Named sun hat Named Raincoat We will provide fruit and water for a snack during the July sessions.

Wednesday 9th July 9:30am until 11:30am (Children only)

Please inform us of any allergies!

You will find out class teacher information on 9th July.








What is in the pack in front of me?

- Handy information sheet on My Child at School, milk and uniform
- Home School Agreement
- Information about Little Wandle Phonics
- Summer activity ideas
- Name writing practice
- Letter formation guidance
- Starting at Long Sutton Primary Book
- Invitation to the Stay and Plays

TRANSITION TO SCHOOL						
Date	Time	Who can attend?				
Wednesday 25 th June	3:30pm until 4:30pm	Parents and Children				
Tuesday 1 st July	1:15pm until 2:45pm	Children				
Wednesday 9 th July	9:30am until 11:30am	Children				









At Long Sutton Primary your child will learn to read using a phonics scheme called Little Wandle. Little Wandle provides a range of resources to support your child at home with the key building blocks to becoming a confident and fluent reader. Scan the QR Code below to find out more.



Be A Star!

Be A Star!						
Strength Teamwork Ambition F	Respect					



00

